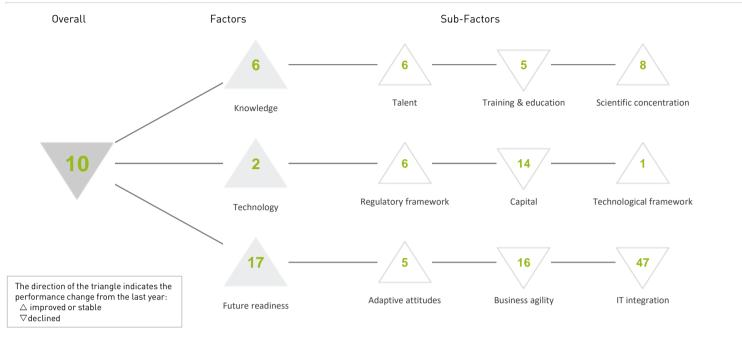
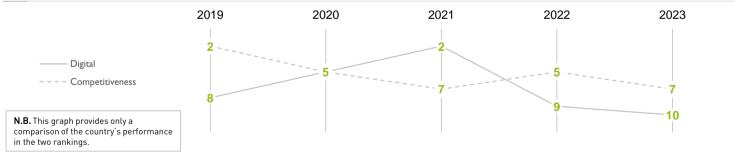
HONG KONG SAR

OVERALL PERFORMANCE (64 countries)



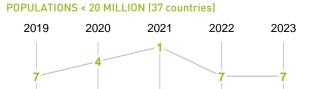
OVERALL & FACTORS - 5 years	2019	2020	2021	2022	2023
OVERALL	08	05	02	09	10
Knowledge	07	07	05	07	06
Technology	04	02	01	02	02
Future readiness	15	10	10	18	17

COMPETITIVENESS & DIGITAL RANKINGS



PEER GROUPS RANKINGS





HONG KONG SAR

► Overall Top Strengths

ightrightarrow Overall Top Weaknesses

KNOWLEDGE

Sub-Factors	2019	2020	2021	2022	2023
Talent	04	07	06	10	06
Training & education	12	05	01	02	05
Scientific concentration	16	17	14	18	80

Talent	Rank
Educational assessment PISA - Math	03
International experience	08
Foreign highly skilled personnel	23
Management of cities	03
Digital/Technological skills	15
Net flow of international students	26

	Training & education	Rank
	Employee training	32
\triangleright	Total public expenditure on education	50
	Higher education achievement	09
	Pupil-teacher ratio (tertiary education)	27
>	Graduates in Sciences	01
	Women with degrees	-

	Scientific concentration	Rank
>	Total expenditure on R&D (%)	41
	Total R&D personnel per capita	33
	Female researchers	-
>	R&D productivity by publication	25
	Scientific and technical employment	08
	High-tech patent grants	02
	Robots in Education and R&D	34

TECHNOLOGY

Sub-Factors	2019	2020	2021	2022	2023
Regulatory framework	12	07	06	09	06
Capital	06	12	07	08	14
Technological framework	03	02	01	01	01

Regulatory framework	Rank
	rtunit
Starting a business	04
Enforcing contracts	24
Immigration laws	12
Development & application of tech.	14
Scientific research legislation	18
Intellectual property rights	12

Capital	Rank
IT & media stock market capitalization	04
Funding for technological development	13
Banking and financial services	13
Country credit rating	16
Venture capital	21
Investment in Telecommunications	57

Technological framework	Rank
Communications technology	10
Mobile broadband subscribers	21
➤ Wireless broadband	03
Internet users	23
Internet bandwidth speed	23
► High-tech exports (%)	01

FUTURE READINESS

Sub-Factors	2019	2020	2021	2022	2023
Adaptive attitudes	12	04	03	09	05
Business agility	08	14	09	11	16
IT integration	22	19	17	45	47

	Adaptive attitudes	Rank
	E-Participation	-
	Internet retailing	08
	Tablet possession	13
>	Smartphone possession	02
	Attitudes toward globalization	12

Business agility	Rank
Opportunities and threats	04
World robots distribution	37
Agility of companies	06
Use of big data and analytics	23
Knowledge transfer	15
Entrepreneurial fear of failure	-

IT integration	Rank
E-Government	-
Public-private partnerships	15
Cyber security	14
Software piracy	28
Government cyber security capacity	49
Privacy protection by law content	64